## UNITED STATES SECURITIES AND EXCHANGE COMMISSION

WASHINGTON, D.C. 20549

### FORM 8-K

### **CURRENT REPORT**

Pursuant to Section 13 or 15(d) of the Securities Exchange Act of 1934

Date of Report (Date of earliest event reported): March 11, 2024

## Larimar Therapeutics, Inc.

(Exact name of Registrant as Specified in Its Charter)

Delaware (State or Other Jurisdiction of Incorporation) 001-36510 (Commission File Number) 20-3857670 (IRS Employer Identification No.)

Three Bala Plaza East Bala Cynwyd, Pennsylvania (Address of Principal Executive Offices)

19004 (Zip Code)

Registrant's Telephone Number, Including Area Code: (844) 511-9056

(Former Name or Former Address, if Changed Since Last Report) Check the appropriate box below if the Form 8-K filing is intended to simultaneously satisfy the filing obligation of the registrant under any of the following provisions: Written communications pursuant to Rule 425 under the Securities Act (17 CFR 230.425) Soliciting material pursuant to Rule 14a-12 under the Exchange Act (17 CFR 240.14a-12) Pre-commencement communications pursuant to Rule 14d-2(b) under the Exchange Act (17 CFR 240.14d-2(b)) Pre-commencement communications pursuant to Rule 13e-4(c) under the Exchange Act (17 CFR 240.13e-4(c)) Securities registered pursuant to Section 12(b) of the Act: Trading Title of each class Name of each exchange on which registered Symbol(s) Common Stock, par value \$0.001 per share LRMR Nasdaq Global Market Indicate by check mark whether the registrant is an emerging growth company as defined in Rule 405 of the Securities Act of 1933 (§ 230.405 of this chapter) or Rule 12b-2 of the Securities Exchange Act of 1934 (§ 240.12b-2 of this chapter). Emerging growth company □ If an emerging growth company, indicate by check mark if the registrant has elected not to use the extended transition period for complying with any new or revised financial accounting standards provided pursuant to Section 13(a) of the Exchange Act.  $\square$ 

### Item 8.01 Other Events.

### Press Release

On March 11, 2024, Larimar Therapeutics, Inc. (the "Company") issued a press release announcing the dosing of the first patient in its open label extension study evaluating 25 mg daily subcutaneous injections of nomlabofusp (CTI-1601) in participants with Friedreich's ataxia. A copy of the press release is attached as Exhibit 99.1 to this Current Report on Form 8-K and is incorporated herein by reference.

### **Investor Presentations**

On March 11, 2024, the Company posted on its website two slide presentations, which are attached as Exhibit 99.2 and 99.3 to this Current Report on Form 8-K and are incorporated herein by reference. Representatives of the Company will use these presentations in various meetings with investors, analysts and other parties from time to time.

### Item 9.01 Financial Statements and Exhibits.

(d) Exhibits

Below is a list of exhibits included with this Current Report on Form 8-K.

Exhibit No.	Document
99.1	Press Release issued by Larimar Therapeutics, Inc. on March 11, 2024*
99.2	<u>Larimar Therapeutics, Inc. Corporate Presentation*</u>
99.3	Larimar Therapeutics, Inc. Investor Presentation*
104	Cover Page Interactive Data File (embedded within the Inline XBRL document)

\* Filed herewith

### SIGNATURES

Pursuant to the requirements of the Securities Exchange Act of 1934, the registrant has duly caused this report to be signed on its behalf by the undersigned hereunto duly authorized.

Larimar Therapeutics, Inc.

Date: March 11, 2024 By: /s/ Carole S. Ben-Maimon, M.D.

Name: Carole S. Ben-Maimon, M.D. Title: President and Chief Executive Officer



## Larimar Therapeutics Announces the Dosing of the First Patient in Long-term Open Label Extension Study for Nomlabofusp in Patients with Friedreich's Ataxia

- · Study will inform on long-term safety profile and tissue frataxin levels
- OLE initiated with 25 mg daily subcutaneous injections of nomlabofusp
- Frataxin data and safety data from the OLE study are intended to help support a potential Biologics License Application ("BLA") submission for accelerated approval targeted for H2 2025
- Initial data expected in Q4 2024

Bala Cynwyd, PA, March 11, 2024 – Larimar Therapeutics, Inc. ("Larimar") (Nasdaq: LRMR), a clinical-stage biotechnology company focused on developing treatments for complex rare diseases, today announced dosing of the first patient in an open label extension (OLE) study evaluating 25 mg daily subcutaneous injections of nomlabofusp in participants with Friedreich's ataxia (FA). Nomlabofusp (CTI-1601) is a novel protein replacement therapy designed to address the root cause of Friedreich's ataxia (FA) by delivering frataxin to mitochondria.

"We are pleased to dose the first patient in our OLE study, further advancing the nomlabofusp clinical program and building on the successful completion of our Phase 2 dose escalation study. Importantly, the OLE study will inform on the long-term safety profile and tissue frataxin levels and provide a first look at real-life experience with self-administration by patients or administration by a caregiver. Participants who completed treatment in the recent Phase 2 dose exploration trial, or who previously completed a prior Phase 1 clinical trial of nomlabofusp are potentially eligible to screen for the OLE. Based on our Phase 1 and Phase 2 findings, we expect to continue daily dosing throughout the study," said Carole Ben-Maimon, MD, President, and Chief Executive Officer of Larimar. "In February we announced that we intend to pursue frataxin as a potential novel surrogate endpoint to support accelerated approval. The frataxin data, supportive pharmacodynamics and clinical outcomes information and safety data from the OLE study, along with additional nonclinical pharmacology information will be used to help support a potential BLA submission for accelerated approval targeted for the second half of 2025. We look forward to reporting initial data from the OLE study in the fourth quarter of 2024."

Larimar's Phase 2 OLE study will initially evaluate daily subcutaneous injections of 25 mg of nomlabofusp self-administered or administered by a caregiver. Key study objectives of the OLE study include safety and tolerability, pharmacokinetics, and tissue frataxin levels in peripheral tissues as well as other exploratory pharmacodynamic markers (lipid profiles and gene expression data) following long-term subcutaneous administration of nomlabofusp. Clinical measures collected during the trial will be compared to data from a synthetic control arm derived from participants in the Friedreich's Ataxia Clinical Outcome Measures Study (FACOMS) database. To escalate the dose in the OLE study, data from the 50 mg cohort of the Phase 2 dose exploration study, as well as available data from the 25 mg dose in the OLE study, will be submitted for FDA review due to the continued partial clinical hold. Initial data from the OLE study is expected in Q4 2024

#### About Nomlabofusp (CTI-1601)

Nomlabofusp is a recombinant fusion protein intended to deliver human frataxin to the mitochondria of patients with Friedreich's ataxia who are unable to produce enough of this essential protein. Nomlabofusp has been granted Rare Pediatric Disease designation, Fast Track designation and Orphan Drug designation by the U.S. Food and Drug Administration (FDA), Orphan Drug Designation by the European Commission, and a PRIME designation by the European Medicines Agency.

### About Larimar Therapeutics

Larimar Therapeutics, Inc. (Nasdaq: LRMR), is a clinical-stage biotechnology company focused on developing treatments for complex rare diseases. Larimar's lead compound, nomlabofusp (CTI-1601), is being developed as a potential treatment for Friedreich's ataxia. Larimar also plans to use its intracellular

delivery platform to design other fusion proteins to target additional rare diseases characterized by deficiencies in intracellular bioactive compounds. For more information, please visit: https://larimartx.com.

#### **Forward-Looking Statements**

This press release contains forward-looking statements that are based on Larimar's management's beliefs and assumptions and on information currently available to management. All statements contained in this release other than statements of historical fact are forward-looking statements, including but not limited to statements regarding Larimar's ability to develop and commercialize nomlabofusp (also known as CTI-1601) and other planned product candidates, Larimar's planned research and development efforts, including the timing of its nomlabofusp clinical trials, interactions with the FDA and overall development plan and other matters regarding Larimar's business strategies, ability to raise capital, use of capital, results of operations and financial position, and plans and objectives for future operations.

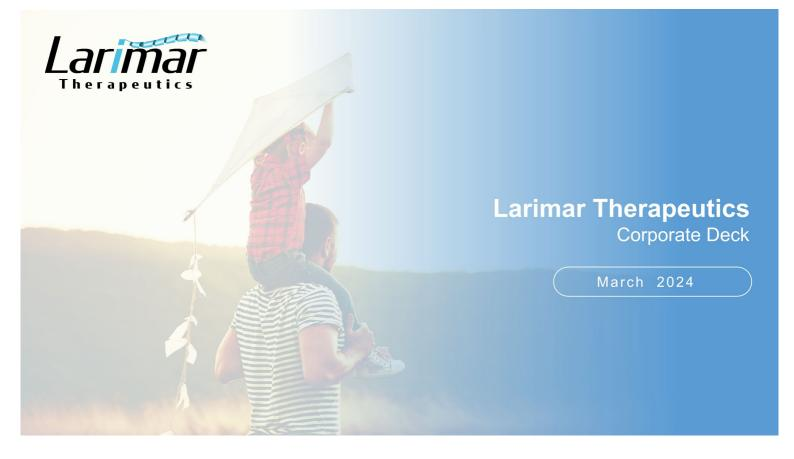
In some cases, you can identify forward-looking statements by the words "may," "will," "could," "would," "should," "expect," "intend," "plan," "anticipate," "believe," "estimate," "predict," "project," "potential," "continue," "ongoing" or the negative of these terms or other comparable terminology, although not all forward-looking statements contain these words. These statements involve risks, uncertainties and other factors that may cause actual results, performance, or achievements to be materially different from the information expressed or implied by these forward-looking statements. These risks, uncertainties and other factors include, among others, the success, cost and timing of Larimar's product development activities, nonclinical studies and clinical trials, including nomlabofusp clinical milestones and continued interactions with the FDA; that preliminary clinical trial results may differ from final clinical trial results, that earlier non-clinical and clinical data and testing of nomlabofusp may not be predictive of the results or success of later clinical trials, and assessments; that the FDA may not ultimately agree with Larimar's nomlabofusp development strategy; the potential impact of public health crises on Larimar's future clinical trials, manufacturing, regulatory, nonclinical study timelines and operations, and general economic conditions; Larimar's ability and the ability of third-party manufacturers Larimar engages, to optimize and scale nomlabofusp's manufacturing process; Larimar's ability to obtain regulatory approvals for nomlabofusp and future product candidates; Larimar's ability to develop sales and marketing capabilities, whether alone or with potential future collaborators, and to successfully commercialize any approved product candidates; Larimar's ability to raise the necessary capital to conduct its product development activities; and other risks described in the filings made by Larimar with the Securities and Exchange Commission (SEC), including but not limited to Larimar's periodic reports, including the annual report on Form 10-K, quarterly reports on Form 10-Q and current reports on Form 8-K, filed with or furnished to the SEC and available at www.sec.gov. These forward-looking statements are based on a combination of facts and factors currently known by Larimar and its projections of the future, about which it cannot be certain. As a result, the forwardlooking statements may not prove to be accurate. The forward-looking statements in this press release represent Larimar's management's views only as of the date hereof. Larimar undertakes no obligation to update any forward-looking statements for any reason, except as required by law.

### **Investor Contact:**

Joyce Allaire LifeSci Advisors jallaire@lifesciadvisors.com (212) 915-2569

### **Company Contact:**

Michael Celano Chief Financial Officer mcelano@larimartx.com (484) 414-2715



## **Forward-Looking Statements**

This presentation contains forward-looking statements that are based on the beliefs and assumptions of Larimar Therapeutics, Inc. ("Company") and on information currently available to management. All statements contained in this presentation other than statements of historical fact are forward-looking statements, including but not limited to Larimar's ability to develop and commercialize nomlabofusp (CTI-1601) and other planned product candidates, Larimar's planned research and development efforts, including the timing of its nomlabofusp clinical trials and overall development plan and other matters regarding Larimar's business strategies, ability to raise capital, use of capital, results of operations and financial position, and plans and objectives for future operations.

In some cases, you can identify forward-looking statements by the words "may," "will," "could," "would," "should," "expect," "intend," "plan," "anticipate," "estimate," "predict," "project," "potential," "continue," "ongoing" or the negative of these terms or other comparable terminology, although not all forward-looking statements contain these words. These statements involve risks, uncertainties and other factors that may cause actual results, performance, or achievements to be materially different from the information expressed or implied by these forward-looking statements. These risks, uncertainties and other factors include, among others, the success, cost and timing of Lariman's product development activities, nonclinical studies and clinical trials, including nomlabofusp clinical milestones and continued interactions with the FDA; that preliminary clinical trial results may differ from final clinical trial results, that earlier non-clinical and clinical data and testing of nomlabofusp may not be predictive of the results or success of later clinical trials, and assessments; that the FDA may not ultimately agree with Larimar's nomlabofusp development strategy; the potential impact of public health crises on Larimar's future clinical trials, manufacturing, regulatory, nonclinical study timelines and operations, and general economic conditions; Larimar's ability and the ability of third-party manufacturers Larimar engages, to optimize and scale nomlabofusp's manufacturing process; Larimar's ability to obtain regulatory approvals for nomlabofusp and future product candidates; Larimar's ability to develop sales and marketing capabilities, whether alone or with potential future collaborators, and to successfully commercialize any approved product candidates; Larimar's ability to raise the necessary capital to conduct its product development activities; and other risks described in the filings made by Larimar with the Securities and Exchange Commission (SEC), including but not limited to Larimar's periodic reports, including the annual report on Form 10-K, quarterly reports on Form 10-Q and current reports on Form 8-K, filed with or furnished to the SEC and available at www.sec.gov. These forward-looking statements are based on a combination of facts and factors currently known by Larimar and its projections of the future, about which it cannot be certain. As a result, the forward-looking statements may not prove to be accurate. The forward-looking statements in this presentation represent Larimar's management's views only as of the date hereof. Larimar undertakes no obligation to update any forward-looking statements for any reason, except as required by law.



## Positive Topline Phase 2 Data for Nomlabofusp (CTI-1601)

Successful completion of 4-week, placebo-controlled dose exploration study (25 mg and 50 mg) in FA

# Dose-dependent increases in tissue frataxin (FXN) levels in skin and buccal cells

Participants treated with 50 mg daily for 14 days and then every other day for an additional 14 days until day 28

Nomlabofusp was generally well-tolerated following repeated subcutaneous injections up to 28 days

- Baseline FXN levels in skin cells < 17% of average FXN levels of healthy volunteers
- After 14 days of daily dosing, FXN levels in skin cells increased to 33% to 59% of average FXN level of healthy volunteers
- After switching to every other day dosing on day 15, continued to observe dose dependent increases in FXN levels with reduced magnitude

All treated patients in the 50 mg dose group had at least a 100% increase over baseline in FXN levels in skin cells at day 14

Across all studies to date, higher variability in FXN levels was observed in buccal vs. skin cells

## OLE trial initiated for 25 mg daily dosing

High patient interest in study participation First patient dosed in March 2024 Initial data expected Q4 2024

# Intend to Pursue Accelerated Approval with FDA

Discussions initiated on FXN as surrogate endpoint Potential **BLA submission targeted for 2H 2025** 

Larimar

FA: Friedreich's ataxia; OLE: Open-label extension; BLA: Biologics License Application

## Clinical-Stage Novel Protein Replacement Therapy Platform

Potential first therapy to increase frataxin levels

Lead candidate nomlabofusp (CTI-1601) is a recombinant fusion protein designed to directly address frataxin deficiency in patients with Friedreich's ataxia (FA) by delivering the protein to mitochondria. Granted Orphan Drug (US & EU), Rare Pediatric Disease (US), Fast Track (US), & PRIME (EU) designations

Consistent Phase 1 and Phase 2 findings

Nomlabofusp was generally well tolerated and demonstrated dose-dependent increases in frataxin (FXN) levels from baseline in skin and buccal cells in a 4-week placebo-controlled Phase 2 study and a multiple ascending dose Phase 1 study

Intend to pursue accelerated approval with FDA

FDA acknowledgement that FXN deficiency appears to be critical to the pathogenic mechanism of FA, and that there continues to be an unmet need for treatments that address the underlying disease pathophysiology. Discussions to support an accelerated approval are ongoing. BLA submission targeted for 2H 2025

OLE study with near-term catalysts

Dosed first patient in OLE study with 25 mg daily dosing in Q1 2024 with **interim data expected in Q4 2024**To potentially escalate dose in the OLE study, data from the 50 mg cohort of the Phase 2 study and available data from the OLE study will be submitted for FDA review due to continued partial clinical hold

Strong financial foundation

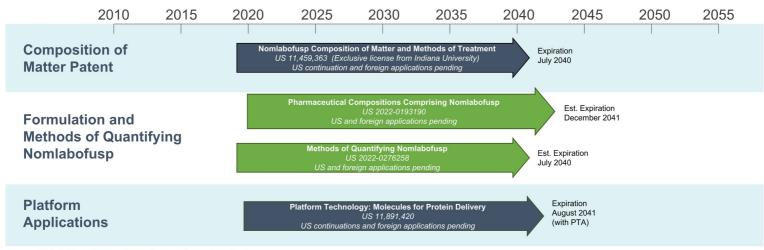
Cash \$86.8 million estimated\* at 12/31/23 plus \$161 million net proceeds from February 2024 public offering provides projected cash runway into 2026



\*This estimate is unaudited and preliminary and actual results may differ due to the completion of our fiscal 2023 closing procedures. As such, this estimate should not be viewed as a substitute for our full audited financial statements prepared in accordance with U.S. generally accepted accounting principles.

## Larimar Technology is Supported by a Strong IP Portfolio

Granted nomlabofusp (CTI-1601) composition of matter patent extends into 2040



### Additional nomlabofusp IP protection

- · US and foreign pending applications cover key biomarkers, analytical tools and methods of treatment for additional disease indications for nomlabofusp
- Nomlabofusp should be eligible for 12 years of market exclusivity upon approval in the US (independent of patents) and at least 10 years of market
  exclusivity upon approval in EU (independent of patents)



Granted

Pending

-

## Friedreich's Ataxia (FA): A rare and progressive disease

Genetic defect on both alleles lowers frataxin levels

Most patients with FA only produce ~20-40% of normal frataxin levels depending on the tissue, sampling technique, and assay considered\*

Affects ~20,000 patients globally

 $\sim$ 5,000 patients in the U.S., with most remaining patients in the EU  $\sim$ 70% of patients present before age 14

**Progressive disease** 

Initial symptoms include unsteady posture and frequent falling, and patients are eventually confined to a wheelchair Life expectancy of 30-50 years with an early death usually caused by heart disease

No approved therapies increase frataxin levels

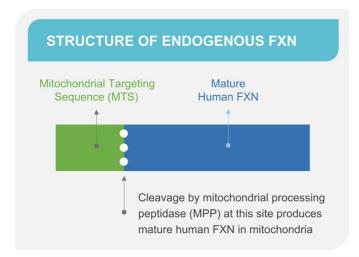
Only treatment approved for FA does not address frataxin deficiency

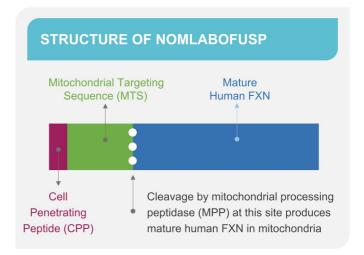


\* E.C. Deutsch et al. Molecular Genetics and Metabolism 101 (2010) 238–245.

## Nomlabofusp is Designed to Deliver Additional Frataxin

Nomlabofusp (CTI-1601) maintains the cleavage site between the MTS and mature human frataxin (FXN)





The presence of the cleavage site allows the CPP and MTS to be removed by mitochondrial processing peptidase to produce mature human FXN in the mitochondria



# **FXN Levels Predict Disease Progression in FA**

Lower FXN levels are associated with earlier onset of disease, faster rate of disease progression, and shorter time to loss of ambulation

## Median Age of Onset and Rate of Disease Progression in Relation to FXN Levels

<b>FXN Level*</b> (% of Normal Level)	Age of Onset (Years)	<b>FARS</b> ** (Change/Year)
11.2	7	2.9
22.0	11	2.1
31.0	16	2.0
48.7	19	1.6

Adapted from H.L.Plasterer et al. PLoS ONE 2013 8(5):e63958

# Median Age of Onset Predicts Time to Loss of Ambulation

Age of Onset (Years)	Median Time to Loss of Ambulation (Years)
< 15	11.5
15 to 24	18.3
> 24	23.5

Adapted from C. Rummey et al. EClinicalMedicine. 2020 18:100213

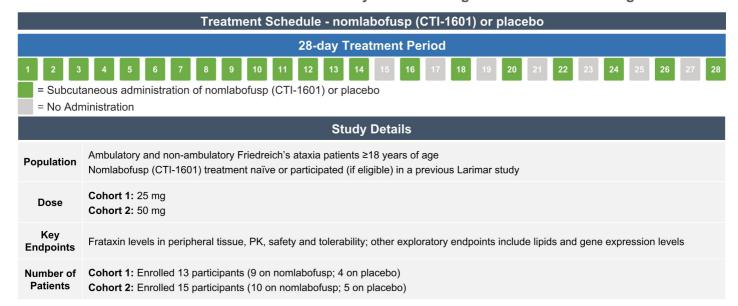


\*FXN levels measured in peripheral blood mononuclear cells (PBMCs). FXN levels as measured by % of normal demonstrated to be equivalent in PBMCs, buccal cells, and whole blood.

\*\*FARS: Friedreich's ataxia rating score, measures disease progression with a higher score indicating a greater level of disability.

## Phase 2 Dose Exploration Study for 25 and 50 mg Cohorts

Goal: Further characterize PK/PD and assess safety to inform long-term dose and dose regimen





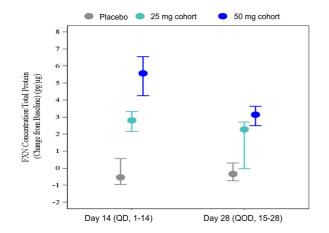
ç

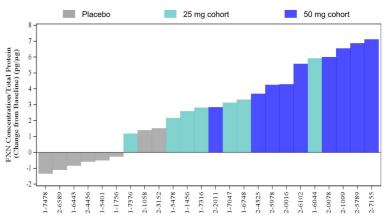
## **Dose-Dependent Increase in FXN Levels in Skin Cells**

Participants dosed daily for 14 days, then every other day until day 28

# Skin Cells FXN Levels\* Change from Baseline\*\*

## FXN Levels\* in Skin Cells Change from Baseline at Day 14



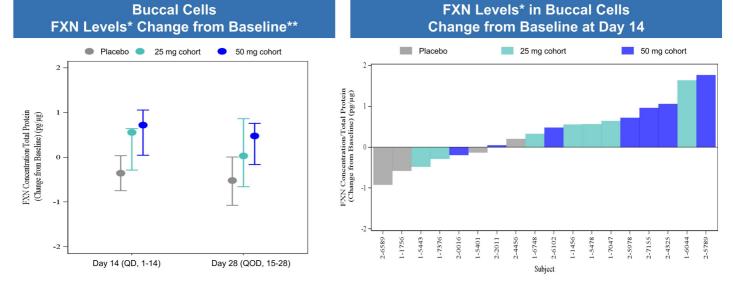




\*FXN levels measured via detection of peptide derived from mature FXN; FXN concentrations are normalized to total cellular protein content in each sample. Data represent median and 25<sup>th</sup> and 75<sup>th</sup> percentiles. Only participants with quantifiable levels at both baseline and Day 14 are included in the figures.
\*\*Median baseline FXN levels in patients were 3.5 pg/μg for the placebo, 3.7 pg/μg for the 25 mg cohort and 2.1 pg/μg for the 50 mg cohort.

## **Dose-Dependent Increase in FXN Levels in Buccal Cells**

Participants dosed daily for 14 days, then every other day until day 28





\*FXN levels measured via detection of peptide derived from mature FXN; FXN concentrations are normalized to total cellular protein content in each sample. Data represent median and 25th and 75th percentiles. Only participants with quantifiable levels at both baseline and Day 14 are included in the figures.

\*\*Median baseline FXN level in patients were 2.1 pg/µg for the placebo, 1.8 pg/µg for the 25 mg cohort and 1.6 pg/µg for the 50 mg cohort.

## **Absolute Increases in Skin FXN Levels**

Dose response in tissue FXN concentrations and increases from baseline after dosing

Day 14 Skin FXN Levels				
D	Visit	Absolute Values (pg/μg)		
Dose		Median	Mean	
	Baseline	3.70	3.38	
25 mg	Day 14	5.53	6.40	
20 mg	Change from Baseline	2.81	3.02	
	Baseline	2.12	2.08	
50 mg	Day 14	7.40	7.32	
	Change from Baseline	5.57	5.24	

Day 28 Skin FXN Levels				
Dose	Visit	Absolute Values (pg/μg)		
		Median	Mean	
	Baseline	3.70	3.38	
25 mg	Day 28	4.39	4.80	
209	Change from Baseline	2.28	1.41	
	Baseline	2.12	2.08	
50 mg	Day 28	5.23	5.24	
g	Change from Baseline	3.14	3.17	



Only participants with quantifiable levels at baseline and day 14 and day 28 are included in the tables.

## **Absolute Increases in Buccal FXN Levels**

Dose response in tissue FXN concentrations and increases from baseline after dosing

Day 14 Buccal FXN Levels				
Descri	Visit	Absolute Values (pg/μg)		
Dose		Median	Mean	
	Baseline	1.78	1.80	
25 mg	Day 14	2.24	2.22	
20 mg	Change from Baseline	0.56	0.42	
	Baseline	1.61	1.69	
50 mg	Day 14	2.44	2.38	
50 mg	Change from Baseline	0.72	0.69	

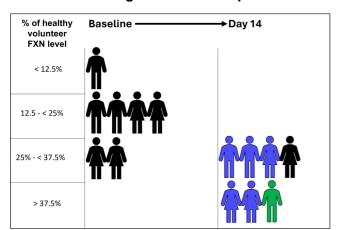
Day 28 Buccal FXN Levels			
Dane	Visit	Absolute Values (pg/μg)	
Dose		Median	Mean
	Baseline	1.70	1.65
25 mg	Day 28	1.73	1.76
_0g	Change from Baseline	0.03	0.11
	Baseline	1.76	1.77
50 mg	Day 28	2.15	2.15
oo iiig	Change from Baseline	0.48	0.38



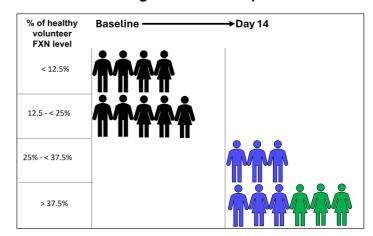
Only participants with quantifiable levels at baseline and day 14 and day 28 are included in the tables.

# Skin Cell FXN Levels Achieve Higher % of Healthy Volunteers\* Following 14 days of Daily Nomlabofusp

### 25 mg of Nomlabofusp



### 50 mg of Nomlabofusp



Baseline FXN levels as a % of average FXN level in healthy volunteers

FXN levels increased from baseline and reached 25% to < 50% of average FXN level in healthy volunteers

FXN levels increased from baseline and reached > 50% of average FXN level in healthy volunteers

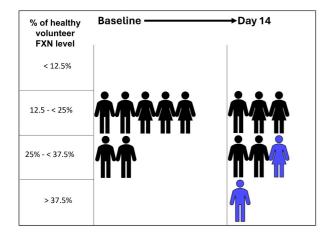


Only participants with quantifiable levels at baseline and day 14 are included in the figures.

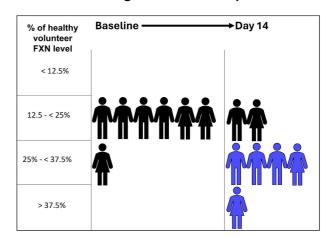
\*% of healthy volunteer FXN level is calculated by dividing each participant's FXN level by the average FXN level (16.34 pg/µg) from the noninterventional healthy volunteer study (N=60).

# Buccal Cell FXN Levels Achieve Higher % of Healthy Volunteers\* Following 14 days of Daily Nomlabofusp

## 25 mg of Nomlabofusp



### 50 mg of Nomlabofusp



Baseline FXN levels as a % of average FXN level in healthy volunteers

FXN levels increased from baseline and reached 25% to < 50% of average FXN level in healthy volunteers



Only participants with quantifiable levels at baseline and day 14 are included in the figures.

\*% of healthy volunteer FXN level is calculated by dividing each participant's FXN level by the average FXN level (8.24 pg/µg) from Larimar's noninterventional healthy volunteer study (N=60).

## **Increasing FXN Levels May Slow Disease Progression**

### Disease Characteristics\* Based on Literature\*\*

## Nomlabofusp Administration in Phase 2 Study

# Patients with FXN levels 11% of average healthy volunteers

- Median age of onset at 7 years
- Deteriorate by 2.9 points/year as measured by FARS
- Lose ambulation at a median of 11.5 years

# Patients with FXN levels > 30% of average healthy volunteers

- Median age of onset at 16 years
- Deteriorate by 2.0 points/year as measured by FARS
- Lose ambulation at a median of 18.3 years

## 25 mg daily for 14 days shifted FXN levels in

 All but one patient to > 25% of average healthy volunteers in skin cells with a median value of 33.9%

### 50 mg daily for 14 days shifted FXN levels in

 All patients from < 25% of average healthy volunteers to 33% to 59% (3 patients > 50%) in skin cells with a median value of 45%

H.L.Plasterer et al. PLoS ONE 2013 8(5):e63958; C. Rummey et al. EClinicalMedicine. 2020 18:100213



\*FARS: Friedreich's ataxia rating scale, measures disease progression with a higher score indicating a greater level of disability.

\*\*FXN levels measured in peripheral blood mononuclear cells (PBMCs). FXN levels as measured by % of normal demonstrated to be equivalent in PBMCs, buccal cells, and whole blood.

# **Encouraging Therapeutic Potential for Nomlabofusp**

Frataxin deficiency is the root cause of the disease

Lower levels of frataxin correlate with disease burden

Animal models show that increasing frataxin mitigates clinical outcomes

Dose-dependent increases in frataxin levels with nomlabofusp in several studies

Continue nomlabofusp clinical development



# Nomlabofusp: Predictable Pharmacokinetics



Quick absorption after subcutaneous administration



Dose-proportional increases in exposure observed



Pharmacokinetic profile consistent with Phase 1 studies



- 1

## Ph1 & Ph2 Data: Nomlabofusp is Generally Well Tolerated



61 patients have participated in our Phase 1 and Phase 2 studies with no serious adverse events in any nomlabofusp clinical study. One severe adverse event occurred, an allergic reaction that resolved with standard treatment referenced below.



44 of 46 clinical trial participants dosed with nomlabofusp completed their respective study

One Phase 2 participant in the 25 mg cohort withdrew due to allergic reaction that resolved with standard treatment One Phase 1 participant in the 50 mg cohort withdrew due to mild-to-moderate nausea and vomiting



Most common adverse events (AEs) were mild and moderate injection site reactions (ISRs) No study discontinuations due to ISRs and all resolved



## Open-label Extension Study: Dosed first patient in Q1 2024

Preliminary interim data expected in Q4 2024

## **Key Eligibility Criteria**

Previous participation in Phase 1 or Phase 2 trials

Screening Period ≤ 42 days\*\*

Daily subcutaneous injection of 25 mg nomlabofusp; self-administered or by a caregiver

1 site initiated and screening has begun First patient dosed

Treatment Period Planned for ≥ 1 year

## **Key Study Objectives**

- · Safety and tolerability
- Long-term PK
- Tissue FXN concentrations and potential use as surrogate endpoint to support accelerated approval
- Clinical efficacy measures compared to the matched set of untreated patients from FACOMS\* database

Potential extensions



\*FACOMS: Friedreich's Ataxia Clinical Outcome Measures Study.

\*\*Estimated screening period may be extended for those study participants who have not been on a stable regimen of omaveloxolone for at least six months.

## **Nomlabofusp Clinical Development Plan**

Intend to pursue accelerated approval pathway with potential BLA submission targeted for 2H 2025



Ongoing open-label extension study with 25 mg daily dosing for eligible patients who participated in SAD, MAD, and/or fourweek dose exploration studies

Initial data expected Q4 2024



Plan to include pediatric patients 2 to 17 years of age in clinical development\*

Participants eligible to participate in long term studies



Planned global double-blind placebo-controlled registration/confirmatory study\*\*

BLA submission targeted for 2H 2025



\*Company is discussing with FDA as to what additional clinical trial data in adults would inform inclusion of pediatric patients ages 2 to 17 in our studies.

\*\*Company initiated discussions with FDA on the potential use of FXN levels to support accelerated approval. Also, the Company is planning discussions with regulators and investigators outside the U.S. to expand clinical program to international geographies.

Initiation of additional U.S. clinical trials is contingent on FDA review of clinical data due to partial clinical hold.

# **Nomlabofusp is a Competitively Differentiated Treatment Approach\***

\$7.3B Acquisition supports the robust market potential for FA treatments REATA



Nomlabofusp is a potential first-and-only protein replacement therapy designed to address the underlying cause of FA

Approach	Product	Company	Mechanism of Action	Clinical Status
Protein replacement	Nomlabofusp (CTI-1601)	Larimar	Recombinant frataxin protein	Phase II
Mitochondrial Oxidative	Omaveloxolone (SKYCLARYS™)	Reata Pharma/Biogen	Nrf2 Activator	Approved (US and EU)
Stress Modifier	Vatiquinone	PTC Therapeutics	15-Lipoxygenase Inhibitor	Phase III
Gene Expression Regulator	DT-216	Design Therapeutics	GeneTAC	Phase I
Gene Therapy	LX2006	Lexeo Therapeutics	Frataxin Gene Replacement	Phase I/II
Gene Therapy	TBD	Voyager/Neurocrine	Frataxin Gene Replacement	Phase 1 planned in 2025



\*Competitive landscape focuses on clinical-stage, industry-sponsored programs from public companies

## Positive Topline 50 mg & 25 mg Ph 2 Data and Dosed First Patient in OLE

Consistent
Ph 1 and Ph 2
Findings

Nomlabofusp is generally well tolerated at doses tested up to 4 weeks

Dose-dependent increases in FXN levels from baseline in evaluated tissues (skin and buccal cells)

Baseline FXN levels in skin cells in the 50 mg cohort were < 17% of the average of healthy volunteers. After daily dosing for 14 days, FXN levels increased to 33% to 59%

Regulatory Updates Initiated discussions with FDA regarding use of FXN as a surrogate endpoint to support accelerated approval Intend to pursue accelerated approval with potential BLA submission for 2H 2025

Beginning preparations to expand nomlabofusp clinical program to ex-U.S. geographies

2024/2025 Milestones Q1 2024: Dosed first patient in OLE study

Q4 2024: Initial data from OLE study

2H 2024: Final Phase 2 data planned to be presented at a conference

2H 2025: BLA submission



## Clinical-Stage Novel Protein Replacement Therapy Platform

Potential first therapy to increase frataxin levels

Lead candidate nomlabofusp (CTI-1601) is a recombinant fusion protein designed to directly address frataxin deficiency in patients with Friedreich's ataxia (FA) by delivering the protein to mitochondria. Granted Orphan Drug (US & EU), Rare Pediatric Disease (US), Fast Track (US), & PRIME (EU) designations

Consistent Phase 1 and Phase 2 findings

Nomlabofusp was generally well tolerated and demonstrated dose-dependent increases in frataxin (FXN) levels from baseline in skin and buccal cells in a 4-week placebo-controlled Phase 2 study and a multiple ascending dose Phase 1 study

Intend to pursue accelerated approval with FDA

FDA acknowledgement that FXN deficiency appears to be critical to the pathogenic mechanism of FA, and that there continues to be an unmet need for treatments that address the underlying disease pathophysiology. Discussions to support an accelerated approval are ongoing. BLA submission targeted for 2H 2025

OLE study with near-term catalysts


Dosed first patient in OLE study with 25 mg daily dosing in Q1 2024 with **interim data expected in Q4 2024**To potentially escalate dose in the OLE study, data from the 50 mg cohort of the Phase 2 study and available data from the OLE study will be submitted for FDA review due to continued partial clinical hold


Strong financial foundation

Cash \$86.8 million estimated\* at 12/31/23 plus \$161 million net proceeds from February 2024 public offering provides projected cash runway into 2026



\*This estimate is unaudited and preliminary and actual results may differ due to the completion of our fiscal 2023 closing procedures. As such, this estimate should not be viewed as a substitute for our full audited financial statements prepared in accordance with U.S. generally accepted accounting principles.





# **Scientific Advisory Board**



Finbar and Marianne Kenny Professor in Clinical and Research Neurology at Weill Cornell Medicine.

Professor of Neuroscience at Weill Cornell Medicine.



Co-founder of Chondrial Therapeutics, which became Larimar Therapeutics, Inc.

Professor of Pediatrics at Indiana University School of Medicine



Executive Director of the Mitochondrial Medicine Frontier Program at The Children's Hospital of Philadelphia (CHOP)

Professor in the Division of Human Genetics, Department of Pediatrics at University of Pennsylvania Perelman School of Medicine



Medical Director and Division Chief of the University of California San Francisco (UCSF) Movement Disorders and Neuromodulation Center.

Carlin and Ellen Wiegner Endowed Professor of Neurology



# Strong Relationship with FARA

Company has strong relationship with Friedreich's Ataxia Research Alliance (FARA)

 National, non-profit organization dedicated to the pursuit of scientific research leading to treatments and a cure for FA

## FARA provides industry with several key items

- Assistance with patient recruitment and education
- Access to Global Patient Registry with demographic and clinical information on more than 1,000 FA patients
- Sponsored a Patient-Focused Drug Development Meeting in 2017 resulting in a publication titled "The Voice of the Patient"

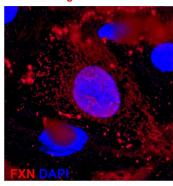


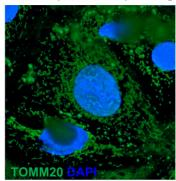
# Nomlabofusp Transduction of Cells In Vitro Leads to hFXN Located in Mitochondria

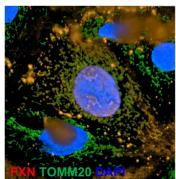
**FXN** staining

TOMM20 (mitochondria) staining

**FXN** co-localizes with **TOMM20** 







- Rat cardiomyocytes (H9C2) were transduced with nomlabofusp
- Cells were fixed and analyzed by immunofluorescence microscopy to detect the presence of human frataxin (hFXN) and TOMM20 (a mitochondrial outer membrane protein)
- Nuclei were stained with DAPI



## Nomlabofusp Extends Survival in FXN-deficient KO Mice

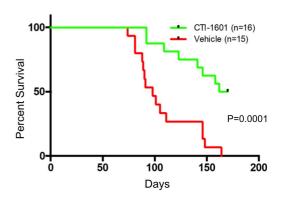
Initial proof-of-concept for FXN replacement therapy in cardiac mouse model of FA

### Median survival of MCK-Cre FXN-KO mice

- 166 days (nomlabofusp) vs. 98 days (Vehicle)
- Nomlabofusp administered 10 mg/kg SC every other day

## Survival beyond vehicle mean (107.5 days)

- 87.5% (nomlabofusp) vs. 33% (Vehicle)
- Demonstrates that nomlabofusp is capable of delivering sufficient amounts of FXN to mitochondria



Nomlabofusp (CTI-1601) rescues a severe disease phenotype in a well-characterized cardiac mouse model of FA



# Nomlabofusp Prevents Development of Ataxic Gait in Neurologic KO Mouse Model

### In-Vivo Efficacy Data in Pvalb-Cre FXN-KO Mouse Model

Single dose level: 10 mg/kg nomlabofusp or vehicle given intraperitoneally three times per week

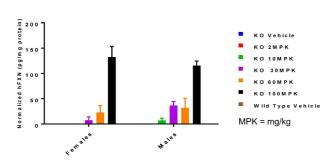
- Nomlabofusp-treated mice survive longer than untreated mice
- Human frataxin **present in brain, dorsal root ganglia and spinal cord** demonstrating central nervous system penetration



# Nomlabofusp Delivers hFXN to Mitochondria and Restores SDH Activity in KO Mice

**Study Design** – Cardiac and skeletal muscle FXN knockout mice (MCK-CRE) were treated at varying SQ doses of nomlabofusp every other day for two weeks at Jackson Laboratories (Bar Harbor, ME). After dosing, animals were sacrificed, and heart and skeletal muscle were evaluated for hFXN concentration in mitochondrial extracts and SDH activity was assessed.

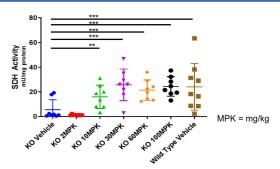
#### **Mitochondrial FXN (Heart)**



Mitochondria hFXN concentration increases dose-dependently Given subcutaneously, nomlabofusp functionally replaces hFXN in mitochondria of KO mice



### **SDH Activity (Muscle)**



Succinate dehydrogenase (SDH) activity, which is indicative of mitochondrial function, increases in a dose-dependent manner after administration of nomlabofusp; activity plateaus at 30 mg/kg and is equivalent to activity in wild type

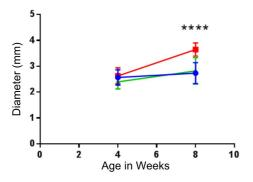
## Nomlabofusp Prevents Left Ventricle Dilation in KO Mice

KO: CTI-1601
 KO: Vehicle

Wild-type: Vehicle

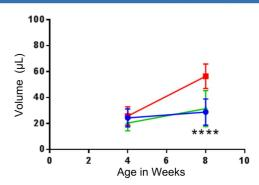
**Study Design** – Cardiac and skeletal muscle FXN knockout mice (MCK-CRE) were treated at 10 mg/kg every other day at Jackson Laboratories (Bar Harbor, ME). Echocardiograms were performed pre-dose and post dose.

### **Left Ventricle Internal Diameter (Systole)**



Left ventricular (LV) volume increases in systole in untreated mice by 8 weeks (after 4 weeks of dosing with vehicle), but remains similar to wildtype when treated with nomlabofusp (10 mg/kg every other day)

### Left Ventricle Volume (Systole)

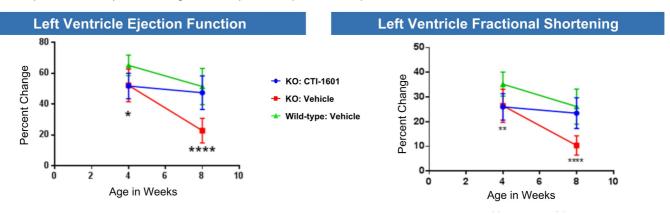


Nomlabofusp-treated mice have similar LV volume as wild type; echocardiogram shows significant differences between vehicle and nomlabofusp treated (10 mg/kg every other day) KO mice



## Nomlabofusp Preserves Left Ventricle Function in KO Mice

**Study Design** – Cardiac and skeletal muscle FXN knockout mice (MCK-CRE) were treated at 10 mg/kg every other day at Jackson Laboratories (Bar Harbor, ME). Echocardiograms were performed pre-dose and post dose.



Left ventricular (LV) function drops significantly in vehicle treated mice by Week 8

Nomlabofusp-treated (10 mg/kg every other day) mice have similar LV function as wildtype; echocardiogram shows significant differences between vehicle and nomlabofusp treated KO mice

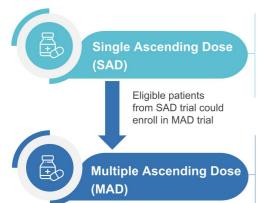


### CTI-1601: Phase 1 Clinical Program in Patients with FA

Program consisted of double-blind, placebo controlled single- and multiple-ascending dose trials

#### **Phase 1 Development Plan**

- · Two double-blind, placebo-controlled dosing trials in patients with FA
- · Patient dosing began December 2019
- · Safety Review Committee assessed all blinded data between each cohort to ensure patient safety



Number of subjects: 28

Dose levels: 25 mg, 50 mg, 75 mg and 100 mg (subcutaneous administration)

Treatment Duration: 1 day

1° Endpoint: Safety and tolerability

2º Endpoints: PK; PD; FXN levels; multiple exploratory

Status: Complete

Number of Subjects: 27

Dose Range: 25 mg, 50 mg, 100 mg (subcutaneous administration)

Treatment Regimen: Multiple increasing doses administered subcutaneously over 13 days

1º Endpoint: Safety and tolerability

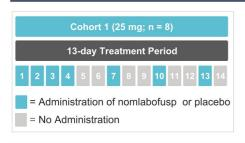
2º Endpoints: PK; PD; FXN levels (buccal cells, platelets, optional skin biopsies); multiple exploratory

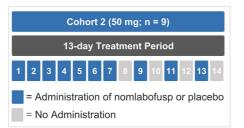
Status: Complete

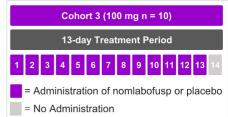


# **Completed Phase 1 Multiple Ascending Dose Study**

### Treatment Schedules for Each Cohort- nomlabofusp (CTI-1601) or placebo







### **FXN Level Sampling Days Presented for Each Cohort**

Cohort 1 Sampling Days				
Buccal Cells	Baseline, Day 4, Day 13			
Skin	Baseline, Day 13			
Platelets	Baseline, Day 4, Day 13			

Cohort 2 Sampling Days			
Buccal Cells	Baseline, Day 7, Day 13		
Skin	Baseline, Day 13		
Platelets	Baseline, Day 7, Day 13		

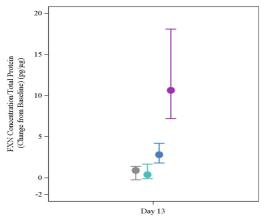
Cohort 3 Sampling Days		
Buccal Cells	Baseline, Day 7, Day 13	
Skin	Baseline, Day 13	
Platelets	Baseline, Day 7, Day 13	

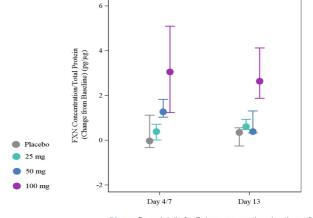


# Dose Dependent Increases in FXN Levels Observed in Skin and Buccal Cells in Phase 1



# FXN\* Change from Baseline By Dose Group (Buccal Cells)





Placebo: Participants randomized to placebo in each cohort 25 mg: Dosed daily for 4 days, every third day thereafter

50 mg: Dosed daily for 7 days, every other day thereafter 100 mg: Dosed daily for 13 days



\*FXN levels measured via detection of peptide derived from mature FXN; FXN concentrations are normalized to total cellular protein content in each sample; Data represent median and 25<sup>th</sup> and 75<sup>th</sup> percentiles; FXN levels from Day 4, & Day 13 measurements are shown for data derived from the 25 mg cohort; FXN levels from Day 7 & Day 13 measurements are shown for data derived from the 50 & 100 mg cohorts;

# **MAD Trial Patient Demographics**

Parameter	Statistic	All placebo (n=7)	25 mg CTI-1601 (n=6)	50 mg CTI-1601 (n=7)	100 mg CTI-1601 (n=7)	All CTI-1601 (n=20)	Overall (n=27)
Sex							
Male	n (%)	5 (71.4)	3 ( 50.0)	4 ( 57.1)	3 ( 42.9)	10 ( 50.0)	15 (55.6)
Female	n (%)	2 (28.6)	3 ( 50.0)	3 ( 42.9)	4 ( 57.1)	10 ( 50.0)	12 (44.4)
Age (years)							
	Mean	25.7	39.7	34.7	28.0	33.9	31.7
	SD	6.37	16.59	9.03	8.96	12.13	11.40
	Median	23	37	36	24	34	28
	Min, Max	20,36	21,65	19,47	20,44	19,65	19,65
Race							
White	n (%)	6 ( 85.7)	6 (100.0)	6 ( 85.7)	6 ( 85.7)	18 ( 90.0)	24 (88.9)
Asian	n (%)	0	0	1 ( 14.3)	1 ( 14.3)	2 ( 10.0)	2 ( 7.4)
American Indian	n (%)	1 ( 14.3)	0	0	0	0	1 (3.7)
Ethnicity							
Hispanic/Latino	n (%)	2 (28.6)	0	0	0	0	2 (7.4)
Not Hispanic/Latino	n (%)	5 (71.4)	6 (100.0)	7 (100.0)	7 (100.0)	20 (100.0)	25 (92.6)



SD: Standard deviation

## **MAD Trial Patient Disease Characteristics**

Parameter	Statistic	All placebo (n=7)	25 mg CTI-1601 (n=6)	50 mg CTI-1601 (n=7)	100 mg CTI-1601 (n=7)	All CTI-1601 (n=20)	Overall (n=27)
Age at Symptom Onset							
	Mean	14.1	24.0	19.3	11.9	18.1	17.1
	SD	5.34	14.48	6.21	6.72	10.37	9.39
	Median	15.0	18.0	19.0	10.0	18.0	16.0
	Min, Max	8,23	12,44	8,28	5,22	5,44	5,44
Age at Diagnosis							
	Mean	18.3	31.5	26.4	15.9	24.3	22.7
	SD	7.87	19.88	4.28	8.21	13.24	12.23
	Median	20.0	25.5	28.0	13.0	27.0	21.0
	Min, Max	9,32	14,64	17,30	5,27	5,64	5,64
Assistive Device							
Walker	n (%)	0	2 (33.3)	3 (42.9)	0	5 (25.0)	5 (18.5)
Wheelchair	n (%)	4 (57.1)	3 (50.0)	1 (14.3)	6 (85.7)	10 (50.0)	14 (51.9)
Other	n (%)	1 (14.3)	0	1(14.3)	0	1 (5.0)	2 (7.4)
None	n (%)	2 (28.6)	1 (16.7)	2 (28.6)	1 (14.3)	4 (20.0)	6 (22.2)



SD: Standard deviation

PK analyses support evaluating once-daily and every-other-day dosing regimens for CTI-1601

### **Summary of MAD Trial PK Analyses**

- OTI-1601 was quickly absorbed after subcutaneous administration
- Obse-proportional increases in exposure observed with increasing doses of CTI-1601
- Mean half life of CTI-1601 in plasma was approximately 11 hours
- CTI-1601 appeared to be at or close to steady state exposure after 13 days of dosing 100 mg once daily

# **Demographics – Phase 2 Trial**

	25 mg Cohort			50 mg Cohort		
	Placebo N = 4	Nomlabofusp N = 9	Overall N = 13	Placebo N = 5	Nomlabofusp N = 10	Overall <i>N</i> = 15
Age at Screening (Years)						
Mean (SD)	34.0 (9.20)	37.8 (14.93)	36.6 (13.16)	28.6 (4.67)	28.1 (11.00)	28.3 (9.17)
Median	33	31	31	27	24	26
Q1, Q3	27, 42	27, 42	27, 42	26, 30	21, 32	21, 32
Min, Max	25, 45	25, 69	25, 69	24, 36	19, 54	19, 54
Sex n (%)						
Male	2 (50.0)	5 (55.6)	7 (53.8)	1 (20.0)	4 ( 40.0)	5 (33.3)
Female	2 (50.0)	4 (44.4)	6 (46.2)	4 (80.0)	6 ( 60.0)	10 (66.7)
Previously Treated with Nomlabofuspn (%)						
Yes	1 ( 25.0)	3 ( 33.3)	4 ( 30.8)	0	1 ( 10.0)	1 ( 6.7)
No	3 ( 75.0)	6 ( 66.7)	9 ( 69.2)	5 (100.0)	9 ( 90.0)	14 ( 93.3)



# **Disease Characteristics – Phase 2 Study**

		25 mg Cohort			50 mg Cohort		
	Placebo N = 4	Nomlabofusp N = 9	Overall N = 13	Placebo N = 5	Nomlabofusp N = 10	Overall <i>N</i> = 15	
Age at Symptom Onset (Years)							
Mean (SD)	14.5 (4.93)	13.0 (10.47)	13.5 (8.77)	15.2 (7.26)	13.7 (8.37)	14.2 (7.78)	
Median	14.5	10	11	14	12.5	14	
Q1, Q3	11, 19	8, 13	9, 15	11, 16	7, 18	7, 18	
Min, Max	9, 20	5, 38	5, 38	8, 27	5, 30	5, 30	
Age at Diagnosis (Years)							
Mean (SD)	17.5 (5.57)	18.6 (11.20)	18.2 (9.58)	18.6 (6.80)	16.6 (8.03)	17.3 (7.46)	
Median	16.5	16	16	19	13.5	14	
Q1, Q3	14, 22	14, 20	14, 20	13, 20	10, 21	12, 21	
Min, Max	12, 25	5, 42	5, 42	12, 29	9, 30	9, 30	
Time Since Diagnosis (Yo	ears)						
Mean (SD)	16.1 (5.97)	18.5 (11.52)	17.8 (9.94)	9.5 (3.72)	11.9 (7.05)	11.1 (6.10)	
Median	13.42	14.32	13.5	11	11.26	11	
Q1, Q3	12.9, 19.3	12.8, 21.6	12.8, 21.6	5.8, 11.3	7.4, 15.3	5.8, 15.2	
Min, Max	12.5, 25.0	5.4, 45.0	5.4, 45.0	5.6, 14.0	2.3, 25.1	2.3, 25.1	

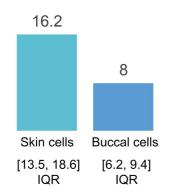




# **CLIN-1601-002: Top-line Non-interventional Study Results**

Non-interventional study measured FXN in homozygous healthy volunteers

Median Frataxin Concentration (pg/μg) in Homozygous Healthy Volunteers (n = 60)



Most patients with FA only produce ~20-40%¹ of normal frataxin levels depending on the tissue, sampling technique, and assay considered

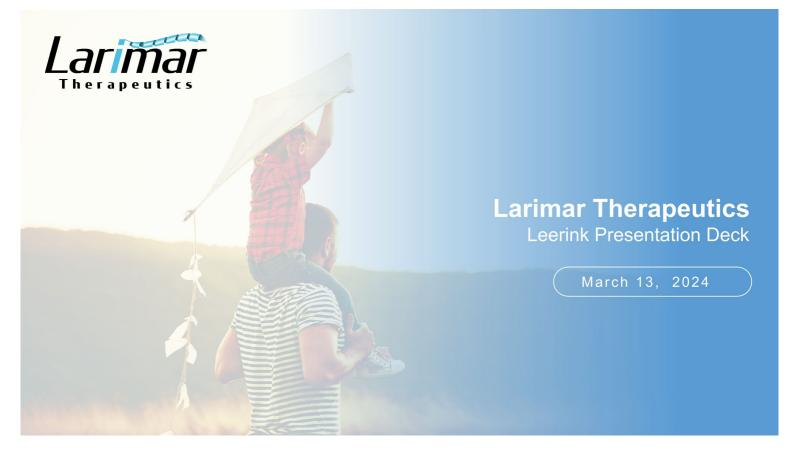
Lower FXN levels seen with typical onset<sup>2</sup> (5 to 15 years of age)

Higher FXN levels seen with late onset<sup>2</sup> (after 25 years of age)

Heterozygous carriers who show no signs of disease have buccal cell FXN levels of ~50% of unaffected healthy persons<sup>1</sup>



FXN concentrations were measured in skin and buccal cells from 60 homozygous healthy volunteers utilizing the same sampling technique and assay as clinical trials of nomlabofusp; FXN levels measured via detection of peptide derived from mature FXN; FXN concentrations normalized to total cellular protein content in each sample. 1. E.C. Deutsch et al. Molecular Genetics and Metabolism 101 (2010) 238–245. 2. Friedreich's Ataxia



### **Forward-Looking Statements**

This presentation contains forward-looking statements that are based on the beliefs and assumptions of Larimar Therapeutics, Inc. ("Company") and on information currently available to management. All statements contained in this presentation other than statements of historical fact are forward-looking statements, including but not limited to Larimar's ability to develop and commercialize nomlabofusp (CTI-1601) and other planned product candidates, Larimar's planned research and development efforts, including the timing of its nomlabofusp clinical trials and overall development plan and other matters regarding Larimar's business strategies, ability to raise capital, use of capital, results of operations and financial position, and plans and objectives for future operations.

In some cases, you can identify forward-looking statements by the words "may," "will," "could," "would," "should," "expect," "intend," "plan," "anticipate," "estimate," "predict," "project," "potential," "continue," "ongoing" or the negative of these terms or other comparable terminology, although not all forward-looking statements contain these words. These statements involve risks, uncertainties and other factors that may cause actual results, performance, or achievements to be materially different from the information expressed or implied by these forward-looking statements. These risks, uncertainties and other factors include, among others, the success, cost and timing of Lariman's product development activities, nonclinical studies and clinical trials, including nomlabofusp clinical milestones and continued interactions with the FDA; that preliminary clinical trial results may differ from final clinical trial results, that earlier non-clinical and clinical data and testing of nomlabofusp may not be predictive of the results or success of later clinical trials, and assessments; that the FDA may not ultimately agree with Larimar's nomlabofusp development strategy; the potential impact of public health crises on Larimar's future clinical trials, manufacturing, regulatory, nonclinical study timelines and operations, and general economic conditions; Larimar's ability and the ability of third-party manufacturers Larimar engages, to optimize and scale nomlabofusp's manufacturing process; Larimar's ability to obtain regulatory approvals for nomlabofusp and future product candidates; Larimar's ability to develop sales and marketing capabilities, whether alone or with potential future collaborators, and to successfully commercialize any approved product candidates; Larimar's ability to raise the necessary capital to conduct its product development activities; and other risks described in the filings made by Larimar with the Securities and Exchange Commission (SEC), including but not limited to Larimar's periodic reports, including the annual report on Form 10-K, quarterly reports on Form 10-Q and current reports on Form 8-K, filed with or furnished to the SEC and available at www.sec.gov. These forward-looking statements are based on a combination of facts and factors currently known by Larimar and its projections of the future, about which it cannot be certain. As a result, the forward-looking statements may not prove to be accurate. The forward-looking statements in this presentation represent Larimar's management's views only as of the date hereof. Larimar undertakes no obligation to update any forward-looking statements for any reason, except as required by law.



### Positive Topline Phase 2 Data for Nomlabofusp (CTI-1601)

Successful completion of 4-week, placebo-controlled dose exploration study (25 mg and 50 mg) in FA

# Dose-dependent increases in tissue frataxin (FXN) levels in skin and buccal cells

Nomlabofusp was generally well-tolerated following repeated subcutaneous injections up to 28 days

Participants treated with 50 mg for 14 days and then every other day for an additional 14 days until day 28

- Baseline FXN levels in skin cells < 17% of average FXN levels of healthy volunteers
- After 14 days of daily dosing, FXN levels in skin cells increased to 33% to 59% of average FXN level of healthy volunteers
- After switching to every other day dosing on day 15, continue to observe dose dependent increases in FXN levels with reduced magnitude

All treated patients in the 50 mg dose group had at least a 100% increase over baseline in FXN levels in skin cells at day 14

Across all studies to date, higher variability in FXN levels was observed in buccal vs. skin cells

### **OLE trial initiated for 25 mg daily dosing**

High patient interest in study participation First patient dosed in March 2024 Initial data expected Q4 2024

# Intend to Pursue Accelerated Approval with FDA

Discussions initiated on FXN as surrogate endpoint Potential **BLA submission targeted for 2H 2025** 



FA: Friedreich's ataxia; OLE: Open-label extension; BLA: Biologics License Application

### Clinical-Stage Novel Protein Replacement Therapy Platform

Potential first therapy to increase frataxin levels

Lead candidate nomlabofusp (CTI-1601) is a recombinant fusion protein designed to directly address frataxin deficiency in patients with Friedreich's ataxia (FA) by delivering the protein to mitochondria. Granted Orphan Drug (US & EU), Rare Pediatric Disease (US), Fast Track (US), & PRIME (EU) designations

Consistent Phase 1 and Phase 2 findings

Nomlabofusp was generally well tolerated and demonstrated dose-dependent increases in frataxin (FXN) levels from baseline in skin and buccal cells in a 4-week placebo-controlled Phase 2 study and a multiple ascending dose Phase 1 study

Intend to pursue accelerated approval with FDA

FDA acknowledgement that FXN deficiency appears to be critical to the pathogenic mechanism of FA, and that there continues to be an unmet need for treatments that address the underlying disease pathophysiology. Discussions to support an accelerated approval are ongoing. BLA submission targeted for 2H 2025

OLE study with near-term catalysts

Initiated OLE study with 25 mg daily dosing in Q1 2024 with **interim data expected in Q4 2024**To potentially escalate dose in the OLE study, data from the 50 mg cohort of the Phase 2 study and available data from the OLE study will be submitted for FDA review due to continued partial clinical hold

Strong financial foundation


Cash- \$86.8 million estimated\* at 12/31/23 plus \$161 million net proceeds from February 2024 public offering provides projected cash runway into 2026



\*This estimate is unaudited and preliminary and actual results may differ due to the completion of our fiscal 2023 closing procedures. As such, this estimate should not be viewed as a substitute for our full audited financial statements prepared in accordance with U.S. generally accepted accounting principles.

### Larimar Technology is Supported by a Strong IP Portfolio

Granted nomlabofusp (CTI-1601) composition of matter patent extends into 2040



#### Additional nomlabofusp IP protection

- · US and foreign pending applications cover key biomarkers, analytical tools and methods of treatment for additional disease indications for nomlabofusp
- Nomlabofusp should be eligible for 12 years of market exclusivity upon approval in the US (independent of patents) and at least 10 years of market
  exclusivity upon approval in EU (independent of patents)



Granted

Pending

-

## Friedreich's Ataxia (FA): A rare and progressive disease

Genetic defect on both alleles lowers frataxin levels

Most patients with FA only produce ~20-40% of normal frataxin levels depending on the tissue, sampling technique, and assay considered\*

Affects ~20,000 patients globally

~5,000 patients in the U.S., with most remaining patients in the EU ~70% of patients present before age 14

**Progressive disease** 

Initial symptoms include unsteady posture and frequent falling, and patients are eventually confined to a wheelchair Life expectancy of 30-50 years with an early death usually caused by heart disease

No approved therapies increase frataxin levels


Only treatment approved for FA does not address frataxin deficiency




\* E.C. Deutsch et al. Molecular Genetics and Metabolism 101 (2010) 238–245.

### Nomlabofusp is Designed to Deliver Additional Frataxin

Nomlabofusp (CTI-1601) maintains the cleavage site between the MTS and mature human frataxin (FXN)





The presence of the cleavage site allows the CPP and MTS to be removed by mitochondrial processing peptidase to produce mature human FXN in the mitochondria



# **FXN Levels Predict Disease Progression in FA**

Lower FXN levels are associated with earlier onset of disease, faster rate of disease progression, and shorter time to loss of ambulation

### Median Age of Onset and Rate of Disease Progression in Relation to FXN Levels

<b>FXN Level*</b> (% of Normal Level)	Age of Onset (Years)	<b>FARS**</b> (Change/Year)
11.2	7	2.9
22.0	11	2.1
31.0	16	2.0
48.7	19	1.6

Adapted from H.L.Plasterer et al. PLoS ONE 2013 8(5):e63958

# Median Age of Onset Predicts Time to Loss of Ambulation

Age of Onset (Years)	Median Time to Loss of Ambulation (Years)
< 15	11.5
15 to 24	18.3
> 24	23.5

Adapted from C. Rummey et al. EClinicalMedicine. 2020 18:100213

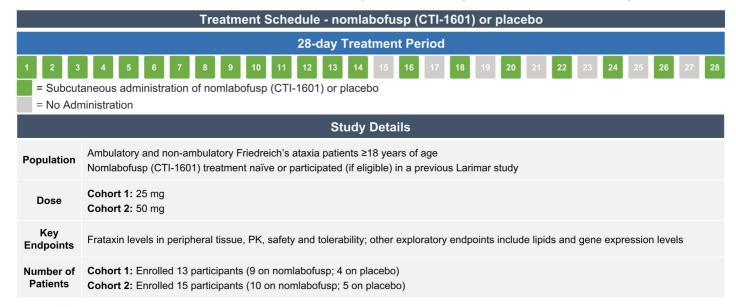


\*FXN levels measured in peripheral blood mononuclear cells (PBMCs). FXN levels as measured by % of normal demonstrated to be equivalent in PBMCs, buccal cells, and whole blood.

\*\*FARS: Friedreich's ataxia rating score, measures disease progression with a higher score indicating a greater level of disability.

### Phase 2 Dose Exploration Study for 25 and 50 mg Cohorts

Goal: Further characterize PK/PD and assess safety to inform long-term dose and dose regimen






g


## **Dose-Dependent Increase in FXN Levels in Skin Cells**

Participants dosed daily for 14 days, then every other day until day 28

# Skin Cells FXN Levels\* Change from Baseline\*\*

### FXN Levels\* in Skin Cells Change from Baseline at Day 14








\*FXN levels measured via detection of peptide derived from mature FXN; FXN concentrations are normalized to total cellular protein content in each sample. Data represent median and 25<sup>th</sup> and 75<sup>th</sup> percentiles. Only participants with quantifiable levels at both baseline and Day 14 are included in the figures.
\*\*Median baseline FXN levels in patients were 3.5 pg/μg for the placebo, 3.7 pg/μg for the 25 mg cohort and 2.1 pg/μg for the 50 mg cohort.

## **Dose-Dependent Increase in FXN Levels in Buccal Cells**

Participants dosed daily for 14 days, then every other day until day 28



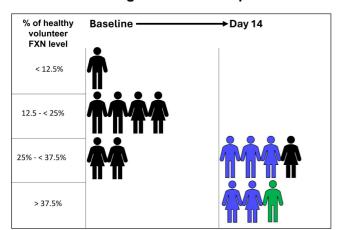


\*FXN levels measured via detection of peptide derived from mature FXN; FXN concentrations are normalized to total cellular protein content in each sample. Data represent median and 25th and 75th percentiles. Only participants with quantifiable levels at both baseline and Day 14 are included in the figures.

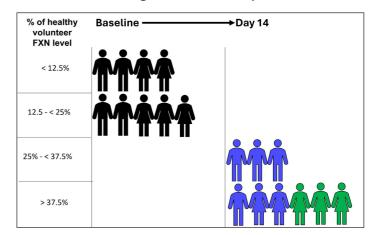
\*\*Median baseline FXN level in patients were 2.1 pg/µg for the placebo, 1.8 pg/µg for the 25 mg cohort and 1.6 pg/µg for the 50 mg cohort.

# Skin Cell FXN Levels Achieve Higher % of Healthy Volunteers\* Following 14 days of Daily Nomlabofusp

### 25 mg of Nomlabofusp



### 50 mg of Nomlabofusp



Baseline FXN levels as a % of average FXN level in healthy volunteers

FXN levels increased from baseline and reached 25% to < 50% of average FXN level in healthy volunteers

FXN levels increased from baseline and reached > 50% of average FXN level in healthy volunteers

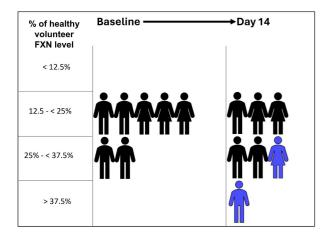


Only participants with quantifiable levels at baseline and day 14 are included in the figures.

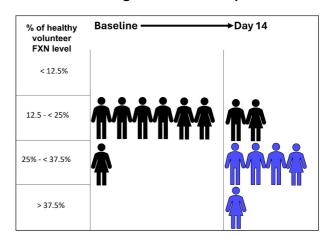
\*% of healthy volunteer FXN level is calculated by dividing each participant's FXN level by the average FXN level (16.34 pg/µg) from the noninterventional healthy volunteer study (N=60).

# Buccal Cell FXN Levels Achieve Higher % of Healthy Volunteers\* Following 14 days of Daily Nomlabofusp

### 25 mg of Nomlabofusp



### 50 mg of Nomlabofusp



Baseline FXN levels as a % of average FXN level in healthy volunteers

FXN levels increased from baseline and reached 25% to < 50% of average FXN level in healthy volunteers



Only participants with quantifiable levels at baseline and day 14 are included in the figures.

\*% of healthy volunteer FXN level is calculated by dividing each participant's FXN level by the average FXN level (8.24 pg/µg) from Larimar's noninterventional healthy volunteer study (N=60).

# Nomlabofusp: Predictable Pharmacokinetics



Quick absorption after subcutaneous administration



Dose-proportional increases in exposure observed



Pharmacokinetic profile consistent with Phase 1 studies



### Ph1 & Ph2 Data: Nomlabofusp is Generally Well Tolerated



61 patients have participated in our Phase 1 and Phase 2 studies with no serious adverse events in any nomlabofusp clinical study. One severe adverse event (allergic reaction that resolved with standard treatment referenced below).



44 of 46 clinical trial participants dosed with nomlabofusp completed their respective study

One Phase 2 participant in the 25 mg cohort withdrew due to allergic reaction that resolved with standard treatment One Phase 1 participant in the 50 mg cohort withdrew due to mild-to-moderate nausea and vomiting



Most common adverse events (AEs) were mild and moderate injection site reactions (ISRs) No study discontinuations due to ISRs and all resolved



### **Open-label Extension Study: Initiated Q1 2024**

Preliminary interim data expected in Q4 2024

### **Key Eligibility Criteria**

Previous participation in Phase 1 or Phase 2 trials

Screening Period ≤ 42 days\*\*

Daily subcutaneous injection of 25 mg nomlabofusp; self-administered or by a caregiver

1 site initiated and screening has begun First patient dosed

Treatment Period Planned for ≥ 1 year

### **Key Study Objectives**

- · Safety and tolerability
- Long-term PK
- Tissue FXN concentrations and potential use as surrogate endpoint to support accelerated approval
- Clinical efficacy measures compared to the matched set of untreated patients from FACOMS\* database

Potential extensions



\*FACOMS: Friedreich's Ataxia Clinical Outcome Measures Study.

\*\*Estimated screening period may be extended for those study participants who have not been on a stable regimen of omaveloxolone for at least six months.

## **Nomlabofusp Clinical Development Plan**

Intend to pursue accelerated approval pathway with potential BLA submission targeted for 2H 2025



Ongoing open-label extension study with 25 mg daily dosing for eligible patients who participated in SAD, MAD, and/or fourweek dose exploration studies

Initial data expected Q4 2024



Plan to include pediatric patients 2 to 17 years of age in clinical development\*

Participants eligible to participate in long term studies



Planned global double-blind placebo-controlled registration/confirmatory study\*\*

BLA submission targeted for 2H 2025



\*Company is discussing with FDA as to what additional clinical trial data in adults would inform inclusion of pediatric patients ages 2 to 17 in our studies.

\*\*Company initiated discussions with FDA on the potential use of FXN levels to support accelerated approval. Also, the Company is planning discussions with regulators and investigators outside the U.S. to expand clinical program to international geographies.

Initiation of additional U.S. clinical trials is contingent on FDA review of clinical data due to partial clinical hold.

1.

### Positive Topline 50 mg & 25 mg Ph 2 Data and OLE Initiated in Q1 2024

Consistent
Ph 1 and Ph 2
Findings

Nomlabofusp is generally well tolerated at doses tested up to 4 weeks

Dose-dependent increases in FXN levels from baseline in evaluated tissues (skin and buccal cells)

Baseline FXN levels in skin cells in the 50 mg cohort were < 17% of the average of healthy volunteers. After daily dosing for 14 days, FXN levels increased to 33% to 59%

Regulatory Updates Initiated discussions with FDA regarding use of FXN as a surrogate endpoint to support accelerated approval Intend to pursue accelerated approval with potential BLA submission for 2H 2025

Beginning preparations to expand nomlabofusp clinical program to ex-U.S. geographies

2024/2025 Milestones Q1 2024: Dosed first patient in OLE study

Q4 2024: Initial data from OLE study; initiated in Q1 2024

2H 2024: Final Phase 2 data planned to be presented at a conference

2H 2025: BLA submission



